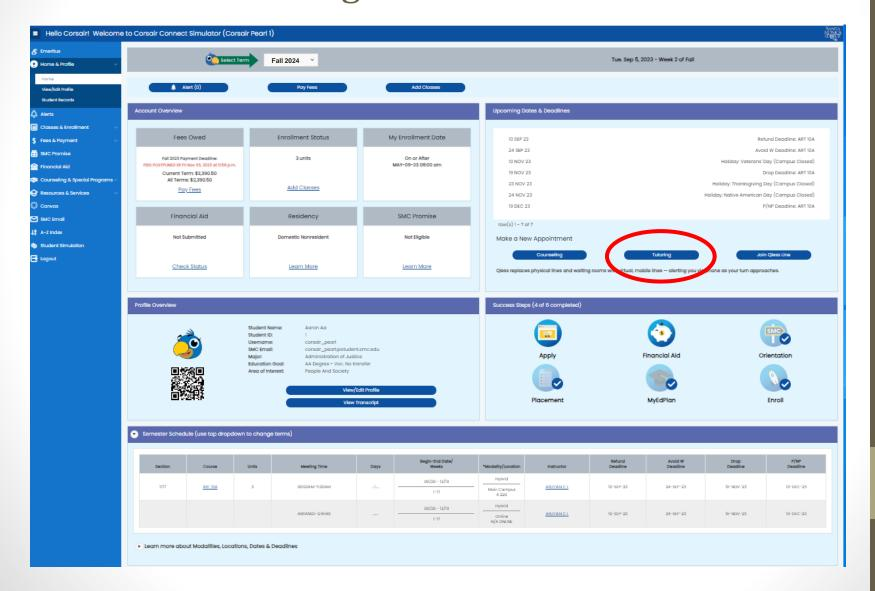


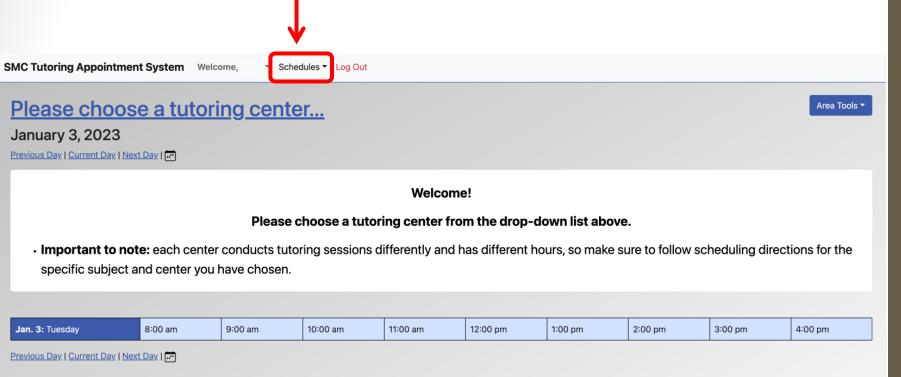
Making ESL Tutoring Appointments

1. Log into Corsair Connect

2. Click on "Tutoring"



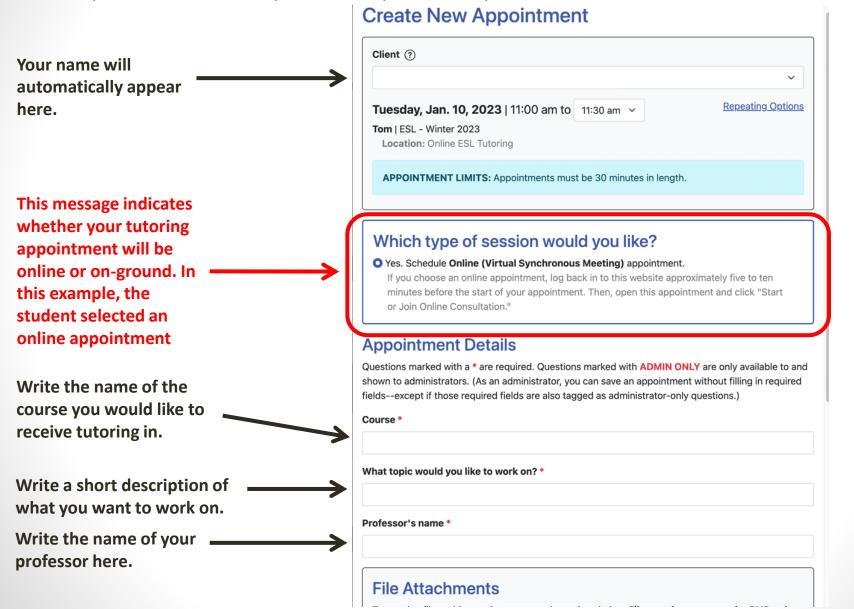
To make an ESL tutoring appointment, first select the ESL tutoring center from the drop down menu. Select **ESL – Fall 2024**



Choose the day, time, and tutor you would like to meet with by clicking on an empty white box on the schedule. Please pay close attention to whether you select an online appointment or an on-ground appointment (in-person).

Note: Dark blue and light blue boxes mean no tutoring is available at that time. Welcome, ESL - Fall 2024 Log Out SMC Tutoring Appointment System **Display Options** Show All Staff & Resources Show All Meeting Types Jan. 9: Monday 8:00 am 9:00 am 10:00 am 11:00 am 12:00 pm 1:00 pm 2:00 pm 3:00 pm 4:00 pm Marilyn 🔀 Tom (On-ground / In-person Tutoring) Z Jan. 10: Tuesday 8:00 am 9:00 am 10:00 am 11:00 am 12:00 pm 1:00 pm 2:00 pm 3:00 pm 4:00 pm Marilyn 📝 Tom 📝 Jan. 11: Wednesday 8:00 am 9:00 am 10:00 am 11:00 am 12:00 pm 1:00 pm 2:00 pm 3:00 pm 4:00 pm Marilyn Z Jan. 12: Thursday 8:00 am 9:00 am 10:00 am 11:00 am 12:00 pm 1:00 pm 2:00 pm 3:00 pm 4:00 pm Tom 📝 Next Week |

After you click on the day and time you want, you must fill out the reservation form.



Appointment Details

Questions marked with a * are required. Questions marked with ADMIN ONLY are only available to and shown to administrators. (As an administrator, you can save an appointment without filling in required fields—except if those required fields are also tagged as administrator-only questions.)

Course *

What topic would you like to work on? *

Upload a file (such as a writing assignment) that you want to review with a tutor.

(This is optional.)

File Attachments

To attach a file to this appointment, use the options below. File attachments must be 5MB or less and in one of the following formats: .doc, .docx, .numbers, .odt, .pages, .pdf, .rtf, .txt, .wpd, .wps, .xls, or .xlsx.. If making a repeating appointment, files will only be attached to the first (this) appointment.

File Document Title

Choose File No file chosen

File Document Title

Choose File No file chosen

File Document Title

Choose File No file chosen

Administrative Options

Walk-In / Drop-InNo-Show / Missed

- Placeholder ?
- ✓ Notify Client ?

Don't forget to press "CREATE APPOINTMENT" when you are finished.

Create Appointment Close

Logging into an Online Appointment

SMC Tutoring Appointment System		Welcome,	Welcome,		ESL - Fall 2024		g Out											
			Appointme	nts on Mo	ndays wi	th Tom a	re in-pe	rson in ro	om 106	of the ES	L buildin	ı <mark>g</mark> .						
				A	II other a	ppointm	ents are	online (r	emote).									
Display Options																		
Show All Staff & Resources			~	Sh	ow All Mee	ting Types	ng Types v											
Jan. 9: Monday	8:00 am	9:00	0 am	10:00 am	10:00 am		11:00 am		12:00 pm		1:00 pm		2:00 pm		3:00 pm		4:00 pm	
Marilyn 🗷																		
Tom (On-ground / In-person Tutoring) ☑																		
Jan. 10: Tuesday	8:00 am	9:00	0 am	10:00 am	10:00 am		11:00 am		12:00 pm		1:00 pm		2:00 pm		3:00 pm		4:00 pm	
Marilyn 🗹																		
Tom ☑																		
			_					40:00		4:00		0.00		0.00		4:00		
Jan. 11: Wednesday	8:00 am	9:00	9:00 am		10:00 am		11:00 am		12:00 pm		1:00 pm		2:00 pm		3:00 pm		4:00 pm	
Marilyn 🗹																		
Jan. 12: Thursday	8:00 am	00 am 9:00 am		10:00 am		11:00 am		12:00 pm		1:00 pm		2:00 pm		3:00 pm		4:00 pm		
Tom ☑																		
Next Week							1											

If your appointment is online, approximately 5 minutes before your scheduled online tutoring appointment, log into the tutoring system via Corsair Connect.

Next, click on the specific day and time of your scheduled appointment with the appropriate tutor. Your appointment color will appear gold or yellow. For example, this appointment is with Tom and starts at 11:00 am on Tuesday, January 10th.

Logging into an Online Appointment

Existing Appointment

Appointment Tools ▼

First Visit

CREATED: Jan. 3, 2023 5:34 pm by

Tuesday, January 10, 2023 | 11:00 am to 11:30 am

Tom | ESL - Winter 2023

Location: Online ESL Tutoring

Online (Virtual Synchronous Meeting)

If you choose an online appointment, log back in to this website approximately five to ten minutes before the start of your appointment. Then, open this appointment and click "Start or Join Online Consultation."

Start or Join Online Consultation

Click on the link that says "START OR JOIN ONLINE CONSULTATION" to start your tutoring session.

Appointment Details

Course

ESL 19A

What topic would you like to work on?

Adjective Clauses

Attach File

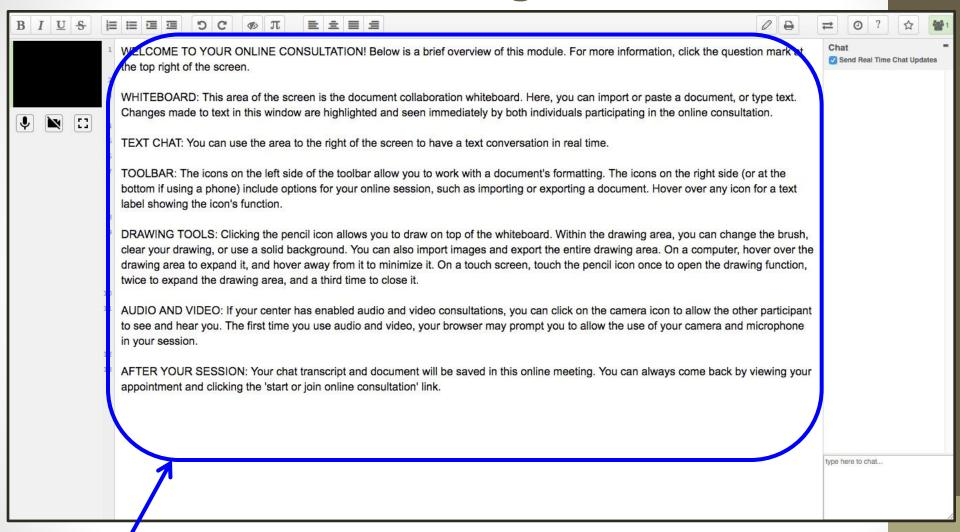
Edit Appointment

Cancel Appointment

Print

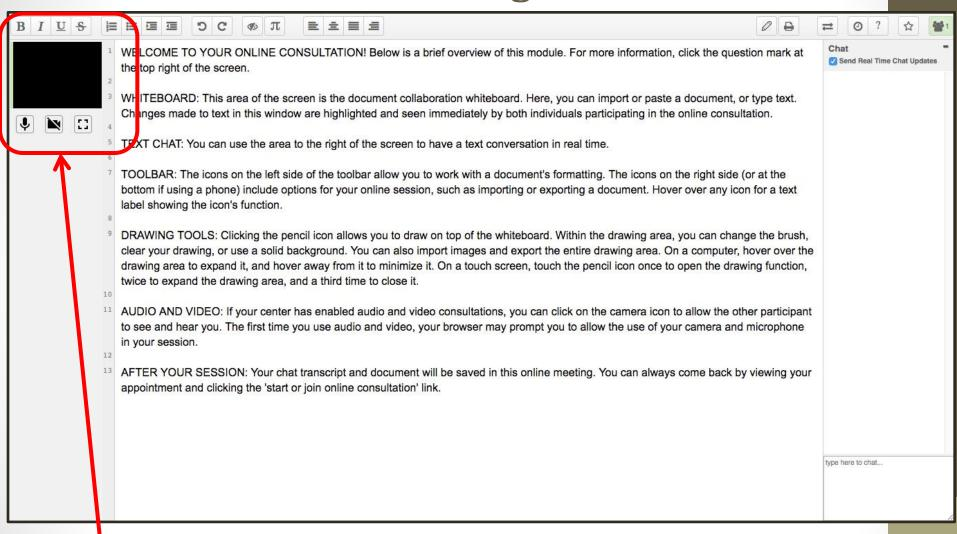
Close

Online Tutoring Room



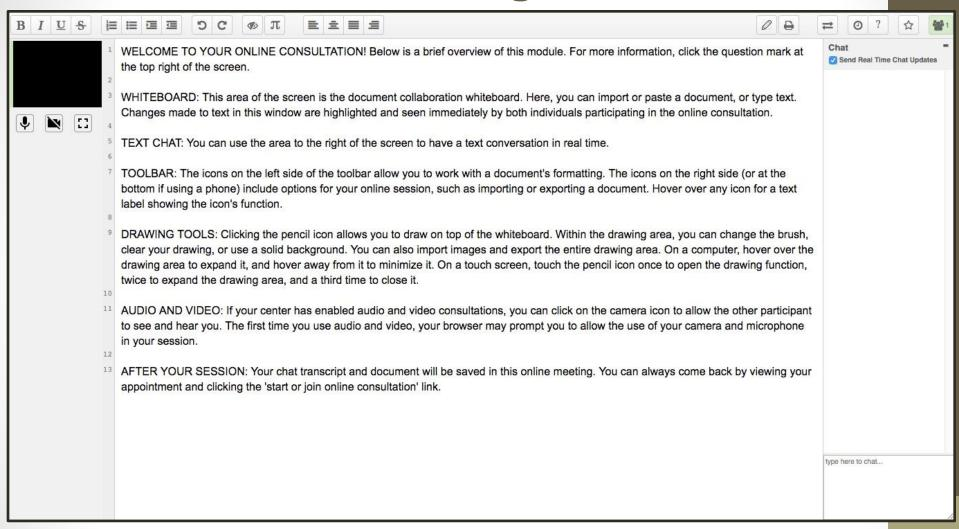
A "white board" with instructions on it will appear. Please read the instructions. They will explain how to use the different tools in the online tutoring room. After reading the instructions, you can delete them. Note: Your tutor will also be in the tutoring room and will be able to write on the white board and talk with you.

Online Tutoring Room



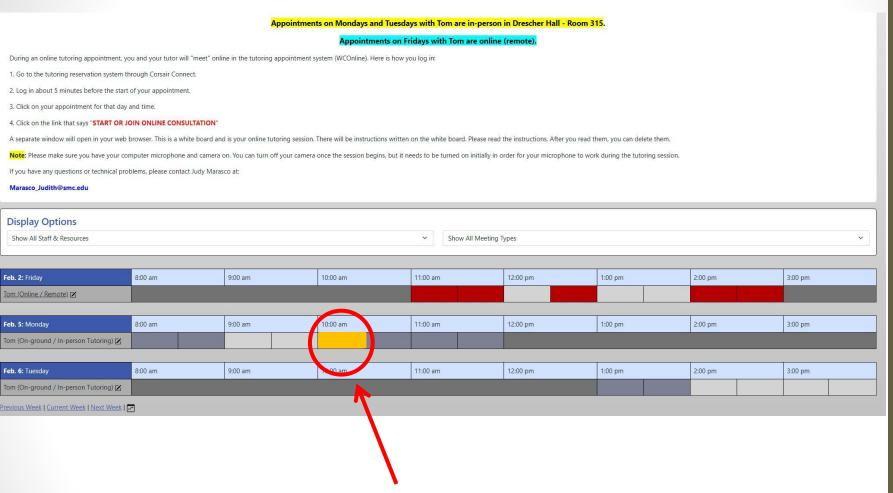
In the upper-left corner, there are options to turn your camera and/or microphone on or off. You can turn your camera off if you want, but please make sure your microphone is turned on so that you can talk to the tutor.

Online Tutoring Room



There are many other tools available in the online tutoring room. Your tutor will explain them to you.

Attending an On-ground Appointment



If your appointment is on-ground, you will go to Drescher 315 for your appointment.

For example, this appointment is with Tom and starts at 10:00 am on Monday, February 5th. The student should go to room 315 in Drescher Hall on the SMC main campus.

Additional Tutoring Information

- 1. If your tutoring appointment is online, your session will be saved. To review previous tutoring sessions, click on the day and time of your appointment in the reservation system.
- 1. When you first begin your online tutoring session, make sure both your camera and microphone are enabled.

Note: You can turn your camera off once the tutoring session begins.

- 2. You can upload documents during the online tutoring session and review them with the tutor.
- 3. If you have any questions, please contact Judy Marasco at:

Marasco_Judith@smc.edu